## A Bibliometric Analysis of Artificial Intelligence during COVID-19 Based on WOS Data

#### Abdelmageed Algamdi

Dept. of Computer and information systems, Applied College, University of Bisha, Saudi Arabia. E-mail: amofrh@ub.edu.sa.

**Received**: 19/12/2021

Accepted: 15/02/2022

Published: 15/04/2022

**Abstract:** This article opens up a new field of research in Light of COVID-19 Artificial Intelligence, mainly explaining this binding domain's current trends and knowledge fields.

The bibliometric analysis was performed to present new research trends in Artificial Intelligence in light of COVID-19. The data of 1635 studies published in Web of Science were analyzed during the last two years (2020-2021) using three software CiteSpace, VOSviewer, and KnowledgeMatrix Plus.

The findings suggest that there are twelve research clusters in this topic (emerging industry, cross-sectional survey study, emerging technologies, joint position paper, colony predation algorithm, medical worker, deep learning, covid-19 risk prediction, future smart connected communities, supply chain resilience, virtual screening, and k-12 students). The United States, People's Republic of China, the United Kingdom, India, Saudi Arabia, Italy, Australia, Spain, South Korea, and Canada are the most intriguing countries that investigated this issue during COVID-19, so this study reveals the latest policy trends in Artificial intelligence using bibliometric analysis. **Keywords:** Bibliometric review; Artificial Intelligence; COVID-19; Machine learning, WoS Data.

#### 1. Introduction:

The COVID-19 pandemic has been around for nearly two years, and it is time to prepare for the post-Covid-19, as artificial intelligence (AI) is being relied upon, which has actively contributed to containing the global health crisis. (Adadi, A., Lahmer, M., & Nasiri, S., 2021). Also, by studying Dobson-Lohman, E., and Potcovaru, A.-M. (2020) conducted analyzes and provided estimates regarding the relationship between COVID-19 anxiety, emotional contagion, and responsible media reporting.

In addition, Lyons, N., and Lăzăroiu, G. (2020) research examined at embedded technology and machine learning algorithms and turned up with several estimates. Empirical evidence for health services during the COVID-19 pandemic has been hard to find in the literature. Analyses and estimates have been made about how digital technologies and data-driven telemedicine could be used in smart healthcare during the COVID-19 pandemic (Davis, R. 2020).

Artificial intelligence in Healthcare has been one of the research fields that many researchers have been interested in including (Lancet, 2017), (Mahajan, 2018), (Lawry, 2020), (Bohr & Memarzadeh, 2020), (Sisodia, Pachori, & Garg, 2020), (Catania, 2020), (Chen, 2016), (Chen & Jain, 2019), (Nordlinger, Villani, & Rus, 2020). As the study of intelligent agents that develop the ability to learn, reason, and react to situations not programmed into the medical machines.

As a result of the growth and adoption of AI-based solutions, the use of AI is having a profound impact. This review defends the AI literature on Covid-19, which is needed at this time, if we are to keep pace with the changing realities of AI and the paradigm shifts caused by the pandemic. Accordingly, the objective of the review is to Learning about new literature should be able to quickly get a fuller view of what's out there without having to read the whole state-of-the-art reviews then. Next, we think it would be a great way to give researchers who are excited for the new literature a position where they can quickly get a broad picture of what's out there without having to read through all of the previous studies.

This field recognized another sub-field, is machine learning, which many researchers have also been attracted in, including: (Nielsen, 2017), (Campion, Carlsson, & Francis, 2017), (Solutions, 2018), (Hassanien, Azar, Gaber, Bhatnagar, & Tolba, 2019), (Medicine, 2019), (Panesar, 2019), (Jain & Chatterjee, 2020), (Agrawal et al., 2020), (Mohanty, Nalinipriya, Jena, & Sarkar, 2021). As a branch of artificial intelligence concerned with designing and developing algorithms and techniques that allow computers to learn medical issues.

Previous studies indicate that are many sub-fields and applications of Artificial Intelligence in light of COVID-19, which are deep learning, deep neural networks, conventional neural networks, computerassisted diagnosis, radiography thoracic, diagnostic imaging, mortality, physiology, respiratory syndrome, severe acute. (Hossain et al., 2020) Many authors, countries, and research institutions have been interested in research in this area. (Abd-Alrazaq et al., 2021; De Felice and Polimeni, 2020; Hossain et al., 2020; Naseem, 2020). Therefore, the research objectives of this study are as follows:

RQ1. What are the most interesting sub-areas in the subject of artificial intelligence during the COVID-19 in the WOS database?

RQ2. Which keywords are most frequently occurring in studies of artificial intelligence during COVID-19 in the WOS database?

RQ3. Which authors are most cited in studies of artificial intelligence during COVID-19 in the WOS database?

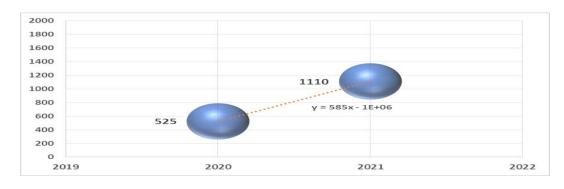
RQ4. Which countries are most interested in the research of artificial intelligence during COVID-19 in the WOS database?

RQ5. Which institutions are most interested in the research of artificial intelligence during COVID-19?

## 2. Methods

Bibliometric analysis is one of the science mapping fields which uses methods to analyze data of previous research works and study how articles, authors, areas, and resources are related to one another (five methods are using Citation, Co-citation, Bib. coupling, Co-author, and Co-word), to define the critical areas of research, keywords, authors, countries, and organizations in a specific field of knowledge (Zupic & Čater, 2015) such as Artificial Intelligence in COVID-19.

A search was conducted to locate previously published studies in the Web of Science database that include a topic of "Artificial Intelligence during COVID-19" in the content of titles, abstracts, and keywords. When only the keywords "artificial intelligence" and "COVID-19" were searched, 1635 articles were found and distributed, as shown in Figure 1.



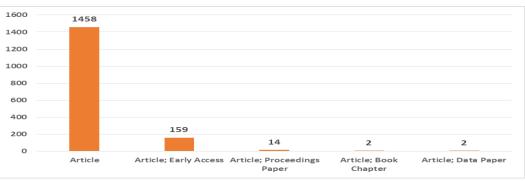


Figure 1. Data description (KnowledgeMatrix Plus and Excel outputs)

Figure1 illustrates the distribution of the number of studies used in the bibliometric analysis: An increasing equation (y = 585x - 1E+06) predicts 525 studies in 2020 and 1110 studies in 2021, for a total of 1635 articles. The search was limited to the following articles: Article (1485), Article; Early Access (159), Article; Proceedings Paper (14), Article; Book Chapter (2), and Article; Data Paper (2). This indicates that this is one of the topics in which researchers from all over the world are interested, particularly in light of the Corona pandemic.

To prepare the bibliometric review, two approaches have been used the number of publications and citations, to find the relationship between Sub-areas, keywords, authors, countries, and organizations, based on outputs of three software's CiteSpace (Chen, 2016), KnowledgeMatrix Plus (KISTI, 2016) and VOSviewer (Van Eck & Waltman, 2013)

## 3. Results

## 3.1 Results of the bibliometric analysis of Sub-areas

Figure 2 and Table 1 depict the most important sub-areas of artificial intelligence research and development during the Covid-19 epidemic.

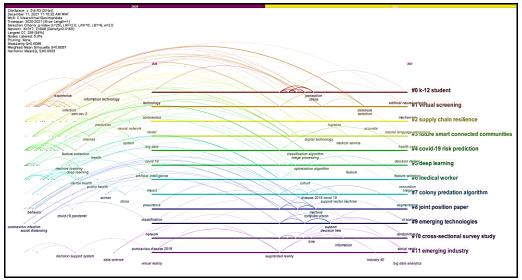


Figure 2. Visualization of sub-areas by time series (CiteSpace outputs)

Trying to construct a set of features and involved indicators that support these elements when examining other important pieces of research and analyzing the relevance of the obtained results, we attempted to confirm the implications of the findings in the bibliometric mapping.

Table 1. The most important sub-areas (clusters) in Artificial Intelligence during COVID-19

Cluster	Cluster ID	Size	Silhouate	Top terms (LSI)	Terms (mutual information)
Emerging industry	11	10	0.878	to-end deep learning framework; covid-19 crisis; exploratory analysis; contemporary digital tool; virtual reality   supply chain innovation; emerging industry; virtual reality; needs theory; mr system	artificial intelligence (0.02); covid-19 pandemic (0.02); deep learning (0.01); industrial setting (0.01); healthy workplace (0.01)
Cross- selectiona l survey study	10	14	0.904	covid-19 pandemic; cross- sectional survey study; social media engagement; influenza vaccination; dental care   environmental challenge; developing countries; environmental research; security threat; artificial intelligence	first wave (0.05); covidpain tweet (0.05); rapid screening classifier (0.05); ct abnormality (0.05); microscopic segmentation (0.05)
Emerging technolog ies	9	17	0.793	emerging technologies; comprehensive survey; clinical outcome; veterans affair; designing covid-19 mortality prediction   covid-19 prediction; south korea; using metrics; model development; covid-19 infection cases	ct abnormality (0.09); initial finding (0.09); using novel machine (0.09); laboratory result (0.09); rapid screening classifier (0.09)
Joint position paper	8	18	0.912	using deep learning; joint position paper; european association; personalised medicine; health risk   covid-19 pandemic; artificial intelligence; robust modelling; heterogeneous learning framework; actual market environment	multi-channel transfer learning (0.16); rapid screening classifier (0.16); ct abnormality (0.16); microscopic segmentation (0.16); initial finding (0.16)
Colony predation algorithm	7	19	0.809	covid-19 severity; coronavirus disease; machine learning; covid- 19 patient; covid-19 pandemic   assisting scalable diagnosis; geo- based multi-criteria decision support system; complex problem; clinical data; covid-19 outcome	rapid screening classifier (0.21); ct abnormality (0.21); microscopic segmentation (0.21); initial finding (0.21); using novel machine (0.21)
Medical worker	6	26	0.885	covid-19 pandemic; medical worker; covid-19 pneumonia; mental health; ct scan   artificial intelligence; coronavirus disease; policy uncertainty; carbon price; markov-switching dependence	microscopic segmentation (0.37); rapid screening classifier (0.37); ct abnormality (0.37); initial finding (0.37); using novel machine (0.37)
Deep learning	5	30	0.766	artificial intelligence; covid-19 pandemic; covid-19 pneumonia; covid-19 infection; machine learning   deep learning; covid-19 patient; covid-19 detection; convolutional neural network; chest x-ray	rapid screening classifier (5.58); ct abnormality (5.58); microscopic segmentation (5.58); initial finding (5.58); using novel machine (5.58)
Covid-19 risk prediction	4	30	0.752	covid-19 pandemic; artificial intelligence; pandemic management; using hybrid; machine learning   covid-19 diagnosis; using artificial intelligence; emergency department; coronavirus pandemic; covid-19 risk prediction	rapid screening classifier (0.49); ct abnormality (0.49); microscopic segmentation (0.49); initial finding (0.49); using novel machine (0.49)

p385

r		<b>-</b>			
Future smart connected communit ies	3	32	0.773	covid-19 pandemic; covid-19 outbreak; big data; covid-19 cases; future smart connected communities   artificial intelligence; machine learning; using artificial intelligence; using deep learning; pandemic management	rapid screening classifier (0.54); ct abnormality (0.54); microscopic segmentation (0.54); initial finding (0.54); using novel machine (0.54)
Supply chain resilience	2	34	0.756	artificial intelligence; covid-19 pandemic; using artificial intelligence; supply chain resilience; artificial neural network   deep learning; covid-19 patient; covid-19 detection; convolutional neural network; covid-19 pneumonia	rapid screening classifier (0.63); ct abnormality (0.63); microscopic segmentation (0.63); initial finding (0.63); using novel machine (0.63)
Virtual screening	1	34	0.836	virtual screening; machine learning; pathogenetic profiling; sars-like viruses; cov-2 coronavirus   cov-2 neutralizing antibody complexe; binding affinity; advanced bioinformatics; existing therapeutics; natural evidence	rapid screening classifier (0.39); ct abnormality (0.39); microscopic segmentation (0.39); initial finding (0.39); using novel machine (0.39)
K-12 student	0	35	0.766	covid-19 pandemic; efficient air pollution management; smart cities; integrating data-based strategies; social networking site   artificial intelligence; artificial neural network; cognitive presence; student satisfaction; learning system	rapid screening classifier (0.15); ct abnormality (0.15); microscopic segmentation (0.15); initial finding (0.15); using novel machine (0.15)

According to Figure 2 and Table 1, there are 12 sub-fields of research in the subject of artificial intelligence in the Corona pandemic (emerging industry, cross-sectional survey study, emerging technologies, joint position paper, colony predation algorithm, medical worker, deep learning, covid-19 risk prediction future smart connected communities, supply chain resilience, virtual screening, k-12 student), it appears that it is a rich topic whose fields varied according to the diversity of its applications that is identified by (Khan et al. 2021) mostly used machine learning (ML) and deep learning (DL) methods for COVID-19 detection, diagnosis, screening, classification, drug repurposing, prediction, and forecasting, policy and insights (Durana et al., 2020). More emphasis should be placed on the most frequently cited publications in Appendix 1 for research in these sub-areas.

#### 3.2 Results of the bibliometric analysis of Keywords

Figure 3 shows the findings of a bibliometric study or the network of keywords in the Artificial Intelligence theme during COVID-19 using WOS data.

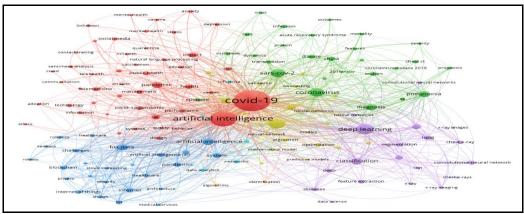


Figure 3. Keywords network (VOS viewer outputs)

Figure 3 illustrates the network of the most frequently occurring keywords in the domain of artificial intelligence during COVID-19, which are as follows: artificial intelligence, deep learning, machine learning, big data, computed tomography, convolutional neural network, chest x-ray, transfer learning, neural network, digital health, x-ray imaging, mental health, artificial neural network, infectious disease, medical service, natural language processing. See also: (Abd-Alrazaq et al., 2021). This is illustrated in greater detail in the table below.

Frequenc Degree		Keyword		
e	_			
405	16	Artificial Intelligence		
196	29	Deep Learning		
165	29	Machine Learning		
51	24	Big Data		
46	29	Computed Tomography		
42	20	Convolutional Neural Network		
35	15	Chest X-Ray		
28	14	Transfer Learning		
26	13	Neural Network		
26	7	Covid-19 Pandemic		
26	10	Public Health		
25	28	Feature Extraction		
21	18	Internet Of Thing		
17	16	Digital Health		
16	10	Chest Ct		
15	24	X-Ray Imaging		
15	12	Mathematical Model		
14	8	Mental Health		
14	5	Artificial Neural Network		
13	7	Feature Selection		
13	19	Predictive Model		
13	5	Social Media		
13	7	Infectious Disease		
13	6	Coronavirus Disease 2019		
12	8	Coronavirus Disease		
11	9	Social Distancing		
10	11	Medical Service		
10	3	Natural Language Processing		

Table 2. The most frequently keywords in Artificial Intelligence during COVID-19

Table 2 shows that the first trend in artificial intelligence research during Covid 19 begins with researching the scientific truth of artificial intelligence (first keywords), then deep learning (second

keywords), and then the rest of the fields: machine learning, big data, computed tomography, convolutional neural network, chest x-ray, transfer learning,... and so on.

### 3.3 Results of the bibliometric analysis of authors

The following figure and table show the most influential authors in the field of artificial intelligence during Covid-19, based on the number of researchers' citations:

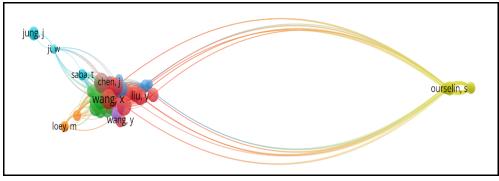


Figure 4. Authors network (VOS viewer outputs)

The most cited authors in Artificial Intelligence during COVID-19				
Author	Documents	Citations	Total Link Strength	
Yang, Z	7	2542	245	
Xia, L	7	2489	254	
Chen, C	6	2482	176	
Zhang, Z	13	889	118	
Zhang, J	19	881	120	
Zhang, T	5	852	55	
Liu, X	13	732	43	
Wu, Y	6	718	29	
Sun, Y	8	716	77	
Acharya, Ur	5	687	110	
Wang, L	16	684	179	
Li, L	12	632	301	
Ourselin, S	10	595	273	
Steves, Cj	10	595	273	
Sudre, Ch	8	578	256	
Wolf, J	9	571	257	
Spector, Td	8	569	244	
Chan, At	7	535	231	
Drew, Da	6	535	215	
Nguyen, Lh	6	535	215	
Li, Y	14	500	217	
Wang, X	19	493	227	
Wang, J	14	482	135	
Wang, G	5	437	216	
Xu, Ž	5	418	238	
Xu, R	7	405	26	
Zhang, S	9	391	266	
Yang, J	10	309	75	
Wang, Q	10	292	80	
Wang, S	9	281	99	
Chen, Y	13	266	107	
Ma, J	7	266	125	
Li, X	18	263	141	
Ŵu, W	5	260	66	
Xu, J	8	257	32	
Khalifa, Nem	7	252	54	
Loey, M	8	252	57	
Javaid, M	5	251	35	
,	-			

The most cited authors in Artificial Intelligence during COVID-19

A Bibliometric Analysis of Artificial Intelligence during COVID-19 Based on WOS Data

Liu, J	16	232	172
Al-Turjman,			
F	15	217	116
Chen, J	9	213	57
Zhang, X	19	209	175
Zhang, Y	15	206	99

Table 3 and figure 4. Illustrate that many researchers in the Web of Science have been interested in the topic of artificial intelligence in light of the Corona pandemic, such as Yang, Z; Xia, L; Chen, C; Zhang, Z; Zhang, J; Zhang, T; Liu, X; and Wu, Y. Also, it demonstrates its significance and that it is a current topic, particularly in light of the Corona pandemic. See (Hossain and colleagues, 2020) In terms of the number of publications, the figure below depicts the most published authors in the WOS database.

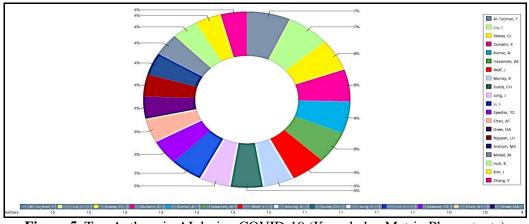


Figure 5. Top Authors in AI during COVID-19 (Knowledge Matrix Plus outputs)

Figure 5 shows that the most important researchers interested in the publication of artificial intelligence in Covid-19 are, in order: Al-Tudjman, F.; Liu, J.; Steves, CJ.... and others. This necessitates that the researcher on this subject pay close attention to the work of these authors and inform them with special care about their significance.

## 3.4 Results of the bibliometric analysis of countries

The following graphs show the countries with the highest number of citations in the WOS database in the field of artificial intelligence in Covid-19:

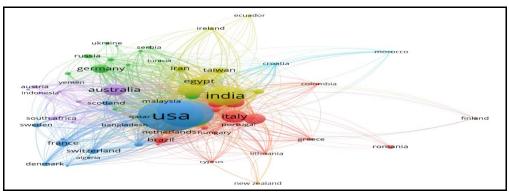


Figure 6. Countries network (VOSviewer outputs)

According to citations in the WOS database, the following countries are the most important and influential in the field of artificial intelligence in the Corona pandemic: Peoples R of China, the United

Abdelmageed Algamdi

States, England, the Netherlands, India, Australia, Germany, France, Italy, Taiwan, and so on. As it is shown in the table below, the order changes depending on the number of publications. See also: (De Felice and Polimeni, 2020)

Country	Documents	Citations	Total Link Strength
Peoples R China	317	8484	2148
USA	401	7466	1817
England	192	4407	980
Netherlands	25	2712	440
India	208	1522	1322
Australia	97	1336	720
Germany	66	1286	259
France	47	1236	111
Italy	109	1023	619
Taiwan	42	1012	515
South Africa	20	1002	89
Turkey	54	993	614
Canada	86	988	652
Singapore	33	922	390
South Korea	89	817	698
Egypt	75	654	446
Japan	28	650	325
Iran	41	592	370
Saudi Arabia	117	545	624

#### Table 4 The most interesting countries in Artificial Intelligence during COVID-19

According to the number of publications and citations shown in table 4, the following countries appear in the top ten countries in an artificial intelligence topic during COVID-19.

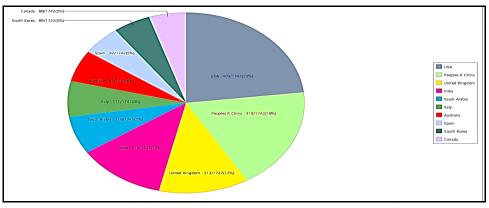


Figure 7. Top countries in AI during COVID-19 (KnowledgeMatrix Plus outputs)

The United States, People's Republic of China, the United Kingdom, India, Saudi Arabia, Italy, Australia, Spain, South Korea, and Canada are among the top 10 countries most publishing and citing on the Web of Science database in the topic of AI during Covid-19, these countries should be acknowledged in artificial intelligence research, reporting, and statistics.

## **3.5** Results of the bibliometric analysis of organizations

The following figure and table depict the most referenced organizations in the world on the topic of artificial intelligence during Covid-19:

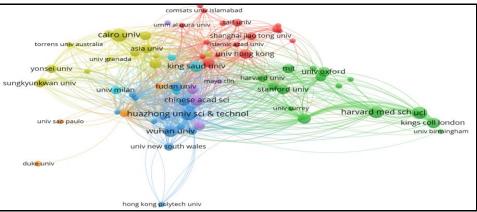


Figure 8. Organizations network (VOSviewer outputs)

Organization	Documents	Citations	Total link strength
Huazhong Univ Sci & Technol	29	3106	428
Massachusetts Gen Hosp	22	1460	319
Kings Coll London	22	1238	175
Harvard Med Sch	27	1194	203
Univ Hong Kong	20	1054	8
Zoe Global	6	1025	120
Asia Univ	18	840	285
Univ Cambridge	16	730	90
Ngee Ann Polytech	5	687	192
Univ Bristol	8	684	15
Wuhan Univ	26	658	245
Zhejiang Univ	19	515	215
Minist Hlth	5	490	119
Brigham & Womens Hosp	7	485	72
Univ Waterloo	8	463	189
Cairo Univ	31	447	170
Univ Oxford	21	436	75
Case Western Reserve Univ	12	430	25
Guangzhou Med Univ	5	426	8
Wuhan Univ Sci & Technol	6	425	83
Shenzhen Univ	11	422	233
Harvard Th Chan Sch Publ Hlth	5	404	15
Broad Inst Mit & Harvard	6	387	1:
Chinese Acad Sci	25	380	163
Ucl	28	380	152
Sun Yat Sen Univ	14	366	180
Chinese People's Liberat Army Gen Hosp	5	348	217
Xi An Jiao Tong Univ	8	340	140
Univ Chinese Acad Sci	18	320	103
Sichuan Univ	10	310	170
Harvard Univ	14	300	65

Figure 8. and table 5. show that the first scientific institutions that were cited in the topic of artificial intelligence in Covid- 19 based on the Web of Science database are: Huazhong University of Science and Technology China (3106 citations and 29 publications), Massachusetts General Hospital USA (1460 citations and 22 publications), King's College London (1238 citations and 22 publications), Harvard Medical School USA (1194 citations and 27 publications), University of Hong Kong China (1054 citations and 20 publications), Zoe Global University (1025 citations and 6 publications),... etc. These research institutions are in the list of the most published and cited countries (figures 6 and 7 and Table 4) See: (De Felice and Polimeni, 2020)

This arrangement may differ if we rely on the citation and publication indicators as shown in the following figure.

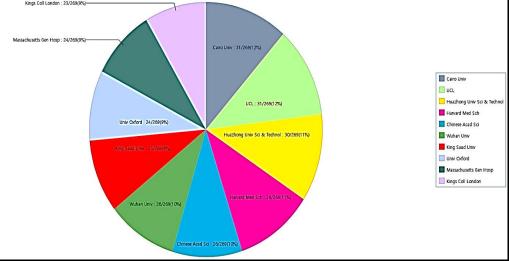


Figure 9. Top organizations in AI during COVID-19 (KnowledgeMatrix Plus outputs)

Figure 9. shows that the ten top organizations most interested in the research of Artificial Intelligence in COVID-19 based on publications and citations indicators, it appears that Cairo University is the first, then UCL after Huazhong University of Science and Technology, Harvard Medical School, Chinese Academic Science, Wuhan University, King Saud University, University of Oxford, Massachusetts General Hospital, King's College London

## 4. Conclusion

The purpose of the paper is to explain the current and new trends of research on the topic of Artificial Intelligence in COVID-19. Particular attention is paid to the bibliometric results of 1635 studies published in the Web of Science database during the last two years (2020-2021). The changing concepts adopted for classifying AI applications are organized into a standard meta-category, highlighting applications for which there is stronger evidence for the effectiveness of AI, as well as applications for which there is a limited evidence base.

Our paper presents a novel view of bibliometric analysis compared with studies completed in this area (Abd-Alrazaq et al., 2021; Kim et al., 2021; De Felice and Polimeni, 2020; Hossain et al., 2020; Naseem, 2020). Especially with the use of two software, namely KnowledgeMatrix Plus and VOSviewer. This is an innovative software to present this domain.

It shows that the results of the study are in good agreement with other studies which present keywords, authors, countries, and organizations the most cited in studies of Artificial Intelligence in COVID-19. The most frequent keywords in this area are Artificial Intelligence, Covid 19, deep learning, deep neural networks, conventional neural networks, computer-assisted diagnosis, radiography thoracic, diagnostic imaging mortality, pandemic, virus pneumonia, human, physiology, respiratory syndrome, severe acute ... etc, and this is similar and inconsistent with his findings (Abd-Alrazaq et al., 2021; Kim et al., 2021). The most cited authors in this area are Wang J., Zhang S., Li L., Li Z., Li H., Wang L., Zhang J., Wang S., Zhang Y., Wang Y., Liu J., Yang Y., Zhang X. This is similar to (Hossain et al., 2020) and varies with results of (Kim et al., 2021). The most interesting countries in Artificial Intelligence in

COVID-19 are the United States, India, China, the United Kingdom, Italy, Canada, Australia, Spain, Saudi Arabia, and South Korea; this is consistent with all previously completed studies (Abd-Alrazaq et al., 2021; Kim et al., 2021; De Felice and Polimeni, 2020; Hossain et al., 2020). The most cited research institutions are Biomedical Engineering & Imaging Sciences (UK), Department of Radiology (China), Department of Radiology Massachusetts (USA). This differs from the findings of these previous studies.

It is also important to note that these results are not conclusive because they relied on the data of one database Scopus and did not rely on other databases, such as Web of Science, ScienceDirect, Springer ... etc. It also adopted one method (bibliometric analysis) and neglected other methods that could be relied upon in analyzing previous studies in the field such as Meta-analysis (Raza, 2020) and systematic literature review. (Albahri et al., 2020)

On the other hand, this article shows great importance as it briefly guides researchers by defining fields of research in Artificial Intelligence in COVID-19, the most frequent keywords, the most cited authors, the most interesting countries and organizations. It also defines the areas in which practitioners, leaders, and decision-makers should be interested in developing the field of artificial intelligence.

## Limitation

The findings in this paper have certain limitations. Because our objective is to construct a view of AI's contribution to the pandemic response, we avoided reviews that focus specifically on one area of AI application. Thus, it is possible that some of the reviews that are excluded contain some helpful information about a particular use of artificial intelligence. Moreover, pre-existing studies may not adequately cover applications or approaches of artificial intelligence. Finally, as the COVID-19 epidemic proceeds, we anticipate that research trends will shift often. Additionally, because we used a recognized WOS database for article retrieval and followed an approved selection process, we are certain that a substantial percentage of the targeted literature was covered and that the results accurately reflect the present status of the research.

#### **Future scope**

We believe that a number of additional areas for research become apparent when approaching the subject from a synthesis and future prediction perspective, including meta-analysis studies to leverage the knowledge and experience gained during Covid-19 and the development of an AI-based crisis response plan model to combat epidemics.

#### Acknowledgments

The author would like to thank the anonymous reviewers and the editor for their insightful comments and suggestions.

#### **Conflict of interest**

The author declares that they have no conflict of interest.

## References

1. Albahri, O. S., Zaidan, A. A., Albahri, A. S., Zaidan, B. B., Abdulkareem, K. H., Al-Qaysi, Z. T., ... & Rashid, N. A. (2020). A systematic review of artificial intelligence techniques in the detection and classification of COVID-19 medical images in terms of evaluation and benchmarking: Taxonomy analysis, challenges, future solutions, and methodological aspects. Journal of infection and public health.

- 2. Abd-Alrazaq, A., Schneider, J., Mifsud, B., Alam, T., Househ, M., Hamdi, M., & Shah, Z. (2021). A Comprehensive Overview of the COVID-19 Literature: Machine Learning–Based Bibliometric Analysis. Journal of medical Internet research, 23(3), e23703.
- 3. Adadi, A., Lahmer, M., & Nasiri, S. (2021). Artificial Intelligence and COVID-19: A Systematic umbrella review and roads ahead. Journal of King Saud University-Computer and Information Sciences.
- 4. Agrawal, R., Taylor, Group, F., Chatterjee, J. M., Kumar, A., Rathore, P. S., & Le, D. N. (2020). Machine Learning for Healthcare: Handling and Managing Data: Taylor & Francis Limited.
- 5. Aizenberg, I., Aizenberg, N. N., & Vandewalle, J. P. (2013). Multi-valued and universal binary neurons: theory, learning, and applications: Springer Science & Business Media.
- 6. Baldi, P. (2018). Deep learning in biomedical data science. Annual review of biomedical data science, 1, 181-205.
- 7. Basiri, M. E., Abdar, M., Cifci, M. A., Nemati, S., & Acharya, U. R. (2020). A novel method for sentiment classification of drug reviews using fusion of deep and machine learning techniques. Knowledge-Based Systems, 105949.
- 8. Beam, A. L., & Kohane, I. S. (2018). Big data and machine learning in health care. Jama, 319(13), 1317-1318.
- 9. Bohr, A., & Memarzadeh, K. (2020). Artificial Intelligence in Healthcare: Elsevier Science.
- 10. Bote-Curiel, L., Munoz-Romero, S., Gerrero-Curieses, A., & Rojo-Álvarez, J. L. (2019). Deep learning and big data in Healthcare: A double review for critical beginners. Applied Sciences, 9(11), 2331.
- 11. Campion, F. X., Carlsson, G., & Francis, F. (2017). Machine Intelligence for Healthcare: CreateSpace Independent Publishing Platform.
- 12. Catania, L. J. (2020). Foundations of Artificial Intelligence in Healthcare and Bioscience: A User-Friendly Guide for IT Professionals, Healthcare Providers, Researchers, and Clinicians: Elsevier Science.
- 13. Chen, Y. W., & Jain, L. C. (2019). Deep Learning in Healthcare: Paradigms and Applications: Springer International Publishing.
- 14. Chen, C. (2016). CiteSpace: a practical guide for mapping scientific literature (pp. 41-44). Hauppauge, NY: Nova Science Publishers.
- 15. Cheon, S., Kim, J., & Lim, J. (2019). The use of deep learning to predict stroke patient mortality. International journal of environmental research and public health, 16(11), 1876.
- Davis, R. (2020). "Integrating Digital Technologies and Data-driven Telemedicine into Smart Healthcare during the COVID-19 Pandemic," American Journal of Medical Research 7(2): 22–28. doi:10.22381/AJMR7220203
- 17. Dash, S., Acharya, B. R., Mittal, M., Abraham, A., & Kelemen, A. (2019). Deep Learning Techniques for Biomedical and Health Informatics: Springer International Publishing.
- 18. Dechter, R. (1986). Learning while searching in constraint-satisfaction problems.
- 19. De Felice, F., & Polimeni, A. (2020). Coronavirus Disease (COVID-19): A Machine learning bibliometric analysis. in vivo, 34(3 suppl), 1613-1617.
- Dobson-Lohman, E., and Potcovaru, A.-M. (2020). "Fake News Content Shaping the COVID-19 pandemic Fear: Virus Anxiety, Emotional Contagion, and Responsible Media Reporting," Analysis and Metaphysics 19: 94–100. doi:10.22381/AM19202011
- Durana, P., Valaskova, K., Vagner, L., Zadnanova, S., Podhorska, I. & Siekelova, A. (2020).Disclosure of Strategic Managers' Factotum: Behavioral Incentives of Innovative Business. International Journal of Financial Studies, 8(1), 17. https://doi.org/10.3390/ijfs810017
- 22. Eastman, E. M. (2019). Deep learning models for the perception of human social interactions. Massachusetts Institute of Technology.

- 23. Faes, L., Wagner, S. K., Fu, D. J., Liu, X., Korot, E., Ledsam, J. R., . . . Kern, C. (2019). Automated deep learning design for medical image classification by health-care professionals with no coding experience: a feasibility study. The Lancet Digital Health, 1(5), e232-e242.
- 24. Faust, O., Hagiwara, Y., Hong, T. J., Lih, O. S., & Acharya, U. R. (2018). Deep learning for healthcare applications based on physiological signals: A review. Computer methods and programs in biomedicine, 161, 1-13.
- 25. Georgescu, A. L., Koehler, J. C., Weiske, J., Vogeley, K., Koutsouleris, N., & Falter-Wagner, C. (2020). Machine Learning to Study Social Interaction Difficulties in ASD. Computational Approaches for Human-Human and Human-Robot Social Interactions.
- 26. Guo, X., Polanía, L. F., Garcia-Frias, J., & Barner, K. E. (2019). Social relationship recognition based on a hybrid deep neural network. Paper presented at the 2019 14th IEEE International Conference on Automatic Face & Gesture Recognition (FG 2019).
- 27. Hassanien, A. E., Azar, A. T., Gaber, T., Bhatnagar, R., & Tolba, M. F. (2019). The International Conference on Advanced Machine Learning Technologies and Applications (AMLTA2019): Springer International Publishing.
- 28. Hossain, M. M., McKyer, E. L. J., & Ma, P. (2020). Applications of artificial intelligence technologies on mental health research during COVID-19.
- 29. Jain, V., & Chatterjee, J. M. (2020). Machine Learning with Health Care Perspective: Machine Learning and Healthcare: Springer International Publishing.
- 30. Khan, M., Mehran, M. T., Haq, Z. U., Ullah, Z., & Naqvi, S. R. (2021). Applications of artificial intelligence in COVID-19 pandemic: A comprehensive review. Expert Systems with Applications, 115695.
- 31. Kim, J., Lee, D., & Park, E. (2021). Machine Learning for Mental Health in Social Media: Bibliometric Study. Journal of Medical Internet Research, 23(3), e24870.
- 32. KISTI. (2016). KnowledgeMatrix Plus ver.0.80 for supporting Scientometric Network Analysis: Department of Scientometric Research, Korea
- 33. Institute of Science and Technology Information (KISTI).
- 34. Kwon, J.-m., Cho, Y., Jeon, K.-H., Cho, S., Kim, K.-H., Baek, S. D., . . . Oh, B.-H. (2020). A deep learning algorithm to detect anemia with ECGs: a retrospective, multicentre study. The Lancet Digital Health, 2(7), e358-e367.
- 35. Lancet, T. (2017). Artificial Intelligence in Healthcare: Within Touching Distance: Elsevier.
- 36. Lawry, T. (2020). Artificial Intelligence in Healthcare: A Leader's Guide to Winning in the New Age of Intelligent Health Systems: Taylor & Francis.
- 37. Lee, Y., Kwon, J.-m., Lee, Y., Park, H., Cho, H., & Park, J. (2018). Deep learning in the medical domain: predicting cardiac arrest using deep learning. Acute and critical care, 33(3), 117.
- 38. Liu, X., Faes, L., Kale, A. U., Wagner, S. K., Fu, D. J., Bruynseels, A., . . . Kern, C. (2019). A comparison of deep learning performance against health-care professionals in detecting diseases from medical imaging: a systematic review and meta-analysis. The Lancet Digital Health, 1(6), e271-e297.
- Lyons, N., and Lăzăroiu, G. (2020). "Addressing the COVID-19 Crisis by Harnessing the Internet of Things Sensors and Machine Learning Algorithms in Data-driven Smart Sustainable Cities," Geopolitics, History, and International Relations 12(2): 65–71. doi:10.22381/GHIR12220209
- 40. Mahajan, P. S. (2018). Artificial Intelligence in Healthcare: HARPERCOLLINS 360.
- 41. Medicine, J. (2019). Artificial Intelligence and Machine Learning for Business: Approach for Beginners to AI and Machine Learning and Their Revolution of Modern Life, Health Care, Business and Marketing: Independently Published.
- 42. Miotto, R., Wang, F., Wang, S., Jiang, X., & Dudley, J. T. (2018). Deep learning for Healthcare: review, opportunities and challenges. Briefings in bioinformatics, 19(6), 1236-1246.

- 43. Mohanty, S. N., Nalinipriya, G., Jena, O. P., & Sarkar, A. (2021). Machine Learning for Healthcare Applications: Wiley.
- 44. Naseem, M., Akhund, R., Arshad, H., & Ibrahim, M. T. (2020). Exploring the Potential of Artificial Intelligence and Machine Learning to Combat COVID-19 and Existing Opportunities for LMIC: A Scoping Review. Journal of Primary Care & Community Health, 11, 2150132720963634.
- 45. Ngiam, K. Y., & Khor, W. (2019). Big data and machine learning algorithms for health-care delivery. The Lancet Oncology, 20(5), e262-e273.
- 46. Nielsen, A. (2017). AI and Machine Learning for Healthcare: An Overview of Tools and Challenges for Building a Health-tech Data Pipeline: O'Reilly Media.
- 47. Nordlinger, B., Villani, C., & Rus, D. (2020). Healthcare and Artificial Intelligence: Springer International Publishing.
- 48. Panesar, A. (2019). Machine Learning and AI for Healthcare: Big Data for Improved Health Outcomes: Apress.
- 49. Purushotham, S., Meng, C., Che, Z., & Liu, Y. (2018). Benchmarking deep learning models on large healthcare datasets. Journal of biomedical informatics, 83, 112-134.
- 50. Rafailidis, D., & Crestani, F. (2017). Recommendation with social relationships via deep learning. Paper presented at the Proceedings of the ACM SIGIR International Conference on Theory of Information Retrieval.
- 51. Ravì, D., Wong, C., Deligianni, F., Berthelot, M., Andreu-Perez, J., Lo, B., & Yang, G.-Z. (2016). Deep learning for health informatics. IEEE journal of biomedical and health informatics, 21(1), 4-21.
- 52. Raza, K. (2020). Artificial intelligence against COVID-19: A meta-analysis of current research. Big Data Analytics and Artificial Intelligence Against COVID-19: Innovation Vision and Approach, 165-176.
- 53. Saba, L., Biswas, M., Kuppili, V., Godia, E. C., Suri, H. S., Edla, D. R., . . . Mavrogeni, S. (2019). The present and future of deep learning in radiology. European journal of radiology, 114, 14-24.
- 54. Santosh, K. C., Das, N., & Ghosh, S. (2021). Deep Learning Models for Medical Imaging: Elsevier Science.
- 55. Sisodia, D. S., Pachori, R. B., & Garg, L. (2020). Advancement of Artificial Intelligence in Healthcare Engineering: Medical Information Science Reference.
- 56. Solutions, E. L. (2018). Machine Learning for Healthcare Analytics Projects: Build smart AI applications using neural network methodologies across the healthcare vertical market: Packt Publishing.
- 57. Van Eck, N. J., & Waltman, L. (2013). VOSviewer manual. Leiden: Universiteit Leiden, 1(1), 1-53.
- 58. Yang, H.-C., Islam, M. M., & Li, Y.-C. (2018). Potentiality of deep learning application in Healthcare. Comput. Methods Programs Biomed., 161, 1.
- 59. Yazhini, K., & Loganathan, D. (2019). A state of art approaches on deep learning models in Healthcare: An application perspective. Paper presented at the 2019 3rd International Conference on Trends in Electronics and Informatics (ICOEI).
- 60. Yoon, H. (2018). New Statistical Transfer Learning Models for Health Care Applications: Arizona State University.
- 61. Yu, Y., Li, M., Liu, L., Li, Y., & Wang, J. (2019). Clinical big data and deep learning: Applications, challenges, and future outlooks. Big Data Mining and Analytics, 2(4), 288-305.
- 62. Zhang, L., Huang, J., & Liu, L. (2019). Improved deep learning network based in combination with costsensitive learning for early detection of ovarian cancer in color ultrasound detecting system. Journal of medical systems, 43(8), 251.
- 63. Zupic, I., & Čater, T. (2015). Bibliometric methods in management and organization. Organizational Research Methods, 18(3), 429-472.

# Appendices

Most Citing Articles/Keywords

Age	GC S	LC S	Bibliography
5	893	0	ZIEGLER, CGK (2020.0) Sars-cov-2 receptor ace2 is an interferon-stimulated gene in human airway epithelial cells and is detected in specific cell subsets across tissues. CELL, V181, P39 DOI 10.1016/j.cell.2020.04.035
2	675	0	BI, QF (2020.0) Epidemiology and transmission of covid-19 in 391 cases and 1286 of their close contacts in shenzhen, china: a retrospective cohort study. LANCET INFECTIOUS DISEASES DOI 10.1016/S1473-3099(20)30287-5
2	484	0	OZTURK, T (2020.0) Automated detection of covid-19 cases using deep neural networks with x-ray images. COMPUTERS IN BIOLOGY AND MEDICINE DOI 10.1016/j.compbiomed.2020.103792
1	484	0	OZTURK, T (2020.0) Automated detection of covid-19 cases using deep neural networks with x-ray images. COMPUTERS IN BIOLOGY AND MEDICINE DOI 10.1016/j.compbiomed.2020.103792
4	174	0	ARDAKANI, AA (2020.0) Application of deep learning technique to manage covid- 19 in routine clinical practice using ct images: results of 10 convolutional neural networks. COMPUTERS IN BIOLOGY AND MEDICINE DOI
5	156	0	10.1016/j.compbiomed.2020.103795 CHOWDHURY, MEH (2020.0) Can ai help in screening viral and covid-19 pneumonia?. IEEE ACCESS DOI 10.1109/ACCESS.2020.3010287
4	144	0	FAN, DP (2020.0) Inf-net: automatic covid-19 lung infection segmentation from ct images. IEEE TRANSACTIONS ON MEDICAL IMAGING, V39, P12 DOI 10.1109/TMI.2020.2996645
5	140	0	OH, Y (2020.0) Deep learning covid-19 features on cxr using limited training data sets. IEEE TRANSACTIONS ON MEDICAL IMAGING, V39, P13 DOI 10.1109/TMI.2020.2993291
2	120	0	ZENG, ZJ (2020.0) From high-touch to high-tech: covid-19 drives robotics adoption. TOURISM GEOGRAPHIES, V22, P11 DOI 10.1080/14616688.2020.1762118
4	110	0	WAHEED, A (2020.0) Covidgan: data augmentation using auxiliary classifier gan for improved covid-19 detection. IEEE ACCESS DOI 10.1109/ACCESS.2020.2994762 LOEY, M (2020.0) Within the lack of chest covid-19 x-ray dataset: a novel detection
6	108	0	model based on gan and deep transfer learning. SYMMETRY-BASEL DOI 10.3390/sym12040651
4	108	0	LOEY, M (2020.0) Within the lack of chest covid-19 x-ray dataset: a novel detection model based on gan and deep transfer learning. SYMMETRY-BASEL DOI 10.3390/sym12040651
2	108	0	LOEY, M (2020.0) Within the lack of chest covid-19 x-ray dataset: a novel detection model based on gan and deep transfer learning. SYMMETRY-BASEL DOI 10.3390/sym12040651
5	103	0	BRUNESE, L (2020.0) Explainable deep learning for pulmonary disease and coronavirus covid-19 detection from x-rays. COMPUTER METHODS AND PROGRAMS IN BIOMEDICINE DOI 10.1016/j.cmpb.2020.105608
2	99	0	CUI, FY (2020.0) Diagnostic methods and potential portable biosensors for coronavirus disease 2019. BIOSENSORS & BIOELECTRONICS DOI 10.1016/j.bios.2020.112349